

VERSE 2
C G Bb F C F
To you I'm a toy but I could be the boy you A-dore, if you'd just let me know
C G Bb F C F↓ F↓
Al-though you're un-true, I'm at-tracted to you all the more why do I need you so?
PRE CHORUS
F↓ C↓ Dm G7 G7↓ G7↓ Em A7
Hey, hey, hey! Baby, baby, try to find Hey, hey, hey! A little time and I'll make
F D7 G chuck
you mine I'll be home I'll be be-side the phone waiting for you Ooo-oo-ooo,
chuck G7↓
000-00-000
CHORUS
C E7 F
Why do you build me up Buttercup, baby Just to let me down
IG IC IE7
(let me down) and mess me around And then worst of all (worst of all) you never
IF IG
call, baby When you say you will (say you will) but I love you still
C
I need you (I need you) more than anyone, darlin' You know (Ahhh) that I have from
Fm C G F F
the start So build me up (build me up) Buttercup, Don't break my heart
IC IC7 IF
I need you (I need you) more than anyone, darlin' You know (Ahhh) that I have from
Fm C G F C G7 C (ring)
the start So build me up (build me up) Buttercup, Don't break my heart

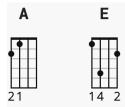
YOU NEVER CAN TELL (TL) written by Chuck Berry 1960 Strum: | D DU D DU | Singing note: D INTRO: |G |G |G (strum) VERSE 1 IG IG ΙG IG It was a teenage wedding, and the old folks wished them well You could see |D7 |D7 ID7 that Pierre did truly love the mademoi-selle And now the young monsieur and |D7 |D7 |D7 ma-dame have rung the chapel bell, "C'est la vie", say the old folks, it goes to IG IG show you never can tell VERSE 2 ΙG ΙG ΙG They furnished off an apartment with a two room Roebuck sale The |D7 |D7 ΙG ID7 cooler-ator was crammed with TV dinners and ginger ale, But when Pierre |D7 |D7 ID7 found work, the little money comin' worked out well "C'est la vie", say the old folks, it goes to show you never can tell VERSE 3 ΙG |G |G They had a hi-fi phono, boy, did they let it blast Seven hundred little records, ID7 ID7 ID7 But when the sun went down, the rapid tempo of the all rock, rhythm and jazz music fell "C'est la vie", say the old folks, it goes to show you never can tell VERSE 4 ΙG IG IG They bought a souped-up jitney, 'twas a cherry red '5-3, They drove it down ID7 ID7 ID7 to Orleans to cele-brate the anniversa-ry It was there that Pierre was |D7 |D7 ID7 married to the lovely mademoi-selle "C'est la vie", say the old folks, it goes to ΙG ΙG

INSTRUMENTAL (verse chords) $|G| \times 6$ $|D7| \times 8$ $|G| \times 2$

VERSE 1 end on clean G

show you never can tell

BANANA BOAT SONG



INTRO VOCAL SOLO

A E A

Day-o, Day-ay-ay-o

A E A

Daylight come and me wan' go home

A

Day, me say day, me say day, me say day

Me say day, me say day-ay-ay-o

A E A A A A

Daylight come and me wan' go home

A
Work all night on a drink a' rum

E
Daylight come and me wan' go home

A
Stack banana till the mornin' come

E
A
Daylight come and me wan' go home

A
E
Come, Mister tally man, tally me banana

A
E
Daylight come and me wan' go home

A
E
Come, Mister tally man, tally me banana

A
E
Come, Mister tally man, tally me banana

A
E
Come, Mister tally man, tally me banana

A
E
Come, Mister tally man, tally me banana

A
E
Come, Mister tally man, tally me banana

A
E
Come, Mister tally man, tally me banana

A
E
Come, Mister tally man, tally me banana

A
E
Come, Mister tally man, tally me banana

A
E
Come, Mister tally man, tally me banana

A
E
A
Daylight come and me wan' go home

A
Six foot, seven foot, eight foot BUNCH!

A
E
A
Daylight come and me wan' go home

CHORUS

A E A

Day, me say day-ay-ay-o

E A

Daylight come and me wan' go home

A E

Day, me say day, me say day, me say day...

A E A

Daylight come and me wan' go home

A
A beautiful bunch a' ripe banana

E
Daylight come and me wan' go home
A
Hide the deadly black tarantula

E
Daylight come and me wan' go home

A
It's six foot, seven foot, eight foot BUNCH!

A
E
Daylight come and me wan' go home

A
Six foot, seven foot, eight foot BUNCH!

E
A
Daylight come and me wan' go home

CHORUS

INSTRUMENTAL (use verse 1 chords)

A E
Come, Mister tally man, tally me banana
A E A
Daylight come and me wan' go home
A E
Come, Mister tally man, tally me banana
A E A
Daylight come and me wan' go home

CHORUS

Repeat last chorus line 2x (Rit on last time)

WILDFLOWERS (TL) by Tom Petty 1993 Singing Note: E Strum: D D -U DU
INTRO: C G D G C G D G
VERSE 1 C G D G C G D G You be-long a-mong the wild-flowersYou be-long in a boat out at sea C G D G C G D G G G Sail a-way, kill off the hoursYou be-long some-where you feel free
VERSE 2 C G D G C G D G Run a-way, find you a loverGo a-way, some-where-all bright and new C G D G C G D G I have seen no other,who com-paaaares with you
VERSE 3 C G D G C G D You be-long a-mong the wild-flowersYou be-long in a boat out at sea C G D G C G D G x4 You be-long with your love on your armYou be-long somewhere you feel free INSTRUMENTAL: C G Em A D D C Em D D 2x D D
VERSE 4 C G D G C G D G Run a-way, go find a loverRun a-way, let your heart be your guide C G D G C G D G You de-serve the deepest of coverYou be-long in that home by and by
VERSE 5 C G D G C G D G You be-long a-mong the wild-flowersYou be-long some-where close to me C G D G C G D G x4 Far a-way from your trouble and worryYou be-long somewhere you feel free
INSTRUMENTAL: C G Em A D D C Em D D C Em D D C Em D C Em D C Em D C Em D C C C C C C C C C C C C C

VERSE 1 IC ID7 ID7 I want go back to my little grass shack in Kealakekua Ha-waii (Ha-waii) IC IG7 IG7 IC7 I wanna be with all the kanes and wa-hines that I knew long a-go IE7 I can hear the old guitars a play-ing on the beach at Honau-nau ID7 |G7 (strum) ID7 I can hear the Hawaiians saying "E komo mai, no kaua,i ka hale welakahao" **VERSE 2** IC ID7 ID7 IC It won't be long 'til my ship will be sailing back to Kona (to Kona) IG7 |E7 |E7 |A7 IG7 A grand old place that's al-ways fair to see. I'm just a little Hawaiian and IA7 ID7 ID7 a homesick island boy I wan-na to go back to my fish and poi, **VERSE 3** ID7 IC IC ID7 I want to go back to my little grass shack in Kealakekua, Ha-waii (Ha-waii) IG7 IC IG7 Where the humuhumunukunuku-apuaa goes swimming by IG7 IC Where the humuhumunukunuku-apuaa goes swimming by

LITTLE GRASS SHACK (TL)

Intro | D7 G7 | C C | x2

Strum DU DU DU DU

Repeat Verses 1-3

THE DARING MAN ON THE FLYING TRAPEZE (TL) by George Leybourne & Gaston Lyle 1867 Singing Note: E Strum: 6/8 | D DU DU D DU DU | INTRO |C |F | G7 |C **CHORUS IF** IC IG7 He floats through the air with the greatest of ease. The daring young IC IC man on the flying trapeze His movements are graceful He tries hard to IC IG7 please I know that he must be the best. VERSE 1 IC **IF** IG7 He floats through the air doing turns like a bird He flies without wings at least that's what I've heard He flips and he flies high a-bove you IG7 IC IC and I I wonder when he will come down **CHORUS** VERSE 2 **IF** IG7 He catches the bar in only one hand he must be the bravest in all of IC IF IG7 the land He flips and he turns oh where did he learn to fly . the way that he does

INSTRUMENTAL |C |F |G7 |C |C |F Dm |G7 |C |C

CHORUS (end on C let ring)

MY CHERIE AMOUR (TL) by Stevie Wonder 1969 Singing Note: A Strum: |D DU -U DU | Cmai7 INTRO: |G (strum) |Cmaj7 (strum) |Cmaj7 (strum) |D (strum) x2 la VERSE 1 |A7 (strum) | D IG7 |Cmaj7 |A7 |D ..My Cher-ie Amour lovely as a summer's day ...My Cher-ie Amour |Cmaj7 |A7 |G IG7 |A7 IF#m distant as the Milky Way ... My Cher-ie Amour pretty little one that I adore IE7 IA7 You're the only one my heart beats for how I wish that you were mine VERSE 2 |A7 (strum) |D |G7 |Cmaj7 |A7 (strum) |D ...In a cafe or sometimes on a crowded street ...I've been near you, but IG7 |Cmaj7 |A7 |G |A7 JF#m you never notice me ...My Cher-ie Amour won't you tell me how could you |D |D (strum) |E7 |A7 IB7 Ignore that behind that little smile I wore how I wish that you were mine |G (strum) |Cmaj7 (strum) |Cmaj7 (strum) |D (strum) x2 La VERSE 3 IG7 IA7 (strum) ID ICmaj7 |A7 |D Maybe someday you'll see my face among the crowd ... Maybe someday I'll |Cmaj7 |A7 |G |A7 IF#m share your little distant cloud ...Oh, Cher-ie Amour pretty little one that I adore IE7 IA7 ID ID (strum)

You're the only one my heart beats for how I wish that you were mine

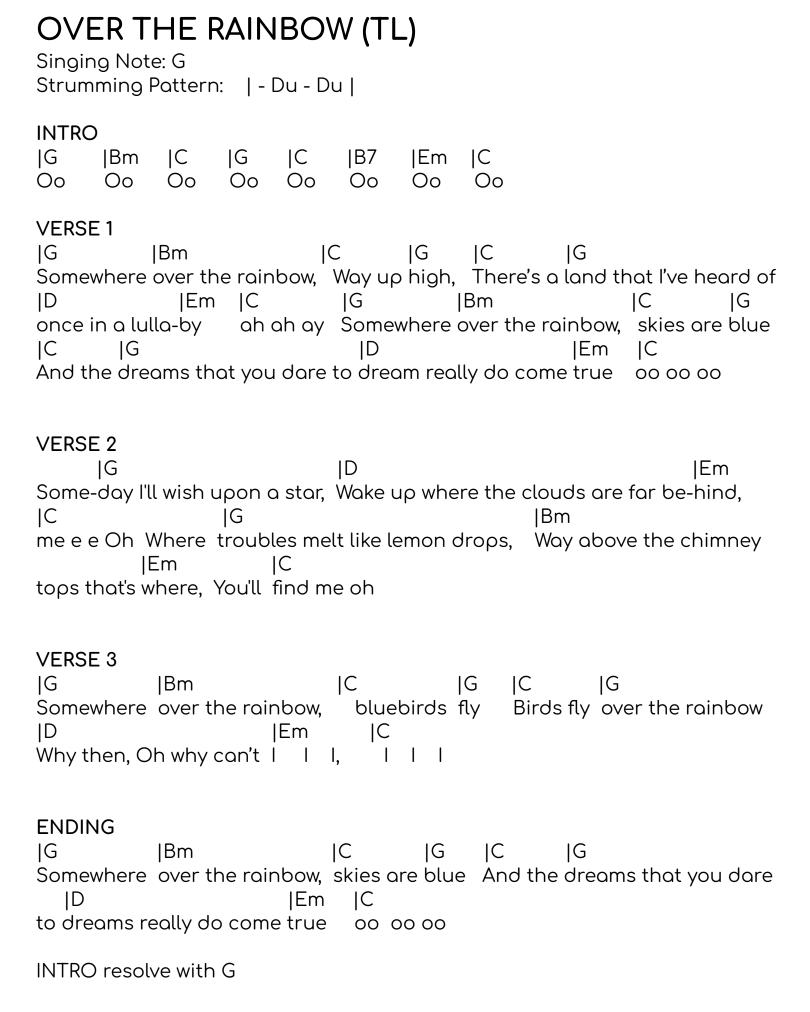
la La la la la la

La la la la la

|G (strum) |Cmaj7 (strum) |D (strum) x2

la

(end let ring)



IKO IKO - in G [Verse 2] Strum: $x \downarrow x \downarrow$ 1 2 3 4 See that guy all dressed in green D G Iko, Iko, an day He's not a man, he's a lovin' machine, Jocomo fee nan nay CHORUS INTRO: G (Instrumental Interlude over verse chords) [Verse 1] My grandma and your grandma [Verse 3] Were sittin' by the fire My grandma told your grandma My flag boy and your flag boy Sittin' by the fire "I'm gonna set your flag on fire." My flagboy told your flagboy "I'm gonna set your flag on fire." [Chorus] Talkin' 'bout [Chorus] G Hey now (hey now), Hey now (hey Talkin' 'bout now) G D Iko, Iko, an day (oh) Hey now (hey now), Hey now (hey now) Jocomo fee no an dan day Iko, Iko, an day (oh) Jocomo fee no an dan day Jocomo fee nan nay G Jocomo fee nan nay Repeat Chorus End on G clean

JAMBALAYA 2.0 (TL) by Hank Williams

Singing Note: B Strum: x D x D

INTRO: D7 G G (strum)
VERSE 1 G G D7 D7 D7 D7 G Goodbye, Joe, me gotta go, me oh my ohMe gotta go pole the pirogue down the bayou G G D7 D7 D7 D7 G G (strum) My Y-vonne, the sweetest one, me oh my ohSon of a gun, we'll have big fun on the ba-you
CHORUS G G D7 D7 D7 D7 D7 G Jamba-laya and a crawfish pie and filé gumbo'Cause to-night I'm gonna see my ma chers a-mio G G G D7 D7 D7 D7 G G Pick gui-tar, fill fruit jar and be gay-oSon of a gun, we'll have big fun on the ba-you
VERSE 2 G G D7 D7 D7 D7 D7 D7 D7 D7 G G G G G G G G G G G G G
CHORUS G G D7 D7 D7 D7 D7 G Jamba-laya and a crawfish pie and filé gumbo'Cause to-night I'm gonna see my ma chers a-mio G G D7 D7 D7 D7 G G (Strum) Pick gui-tar, fill fruit jar and be gay-oSon of a gun, we'll have big fun on the ba-you

MICHELLE (TL) written by Lennon/McCartney 1965

Singing note: E Strum: D DU D DU

INTRO |Am E7 |Am A |F |E7

VERSE 1

IA 1E7 F 1Dm ΙG Michelle, ma belle. These are words that go together well, My Mi- chelle. IG **IF** IE7 IDm Sont des mots qui vont très bien en-semble, Très bien Michelle, ma belle. IAm [Am **IF** IC en-semble. I love you, I love you. That's all I want to say. Until I find a IAm E7 |Am way I will say the only words I know that You'll under-stand.

VERSE 2

|A |Dm |G |F |E7 F
Michelle, ma belle. Sont des mots qui vont très bien en-semble, Très bien
|E7 |Am |Am |C |F |E7
en-semble. I need to, I need to. I need to make you see, Oh, what you
|Am |Am E7 |Am A |F |E7
mean to me. Un-til I do I'm hoping you will know what I mean.

BRIDGE

|A A7 | Dm |G |F |E7 F |E7 | I love you

VERSE 3

IAm [Am IC IE7 IF I want you, I want you, I want you. I think you know by now I'll get to you IAm E7 IAm Α do I'm telling you so You'll under-stand. some-how. Un-til I IDm IG IF IE7 Michelle, ma belle. Sont des mots qui vont très bien en-semble, Très bien IAm E7 |Am **IF** |E7 Α en-semble. And I will say the only words I know that You'll under-stand, my | A A7 | Dm | G | F | E7 F | E7 | A (strum) Mi-chelle.

THE LION SLEEPS TONIGHT CHORUS Strum: ↓ 1 2 4 [Verse 2] G Near the village, the peaceful village The lion sleeps tonight Near the village, the quiet village **CHORUS** The lion sleeps tonight – ho, ho! Weeeeee, heeheehee, dee weeoh **CHORUS** aweem away VERSE 3 **x2** Hush, my darling, don't fear, my darling A-weema-weh, a-weema-weh, **A7** The lion sleeps tonight a-weema-weh, a-weema-weh A-weema-weh, a-weema-weh, Hush, my darling, don't fear, my darling a-weema-weh, a-weema-weh A7 x2 The lion sleeps tonight – ho, ho! [Verse 1] CHORUS x2 In the jungle, the mighty jungle End on D The lion sleeps tonight In the jungle, the quiet jungle The lion sleeps tonight – ho, ho!

CAN'T HELP FALLING IN LOVE (TL)

Strum DU DU DU DU Pluck 3-2-4 1-4-2 3-2-4 1-4-2 Singing Note: C

INTRO: |C G |C G

VERSE 1

|C Em |Am |F C |G |F G |Am F |C G |C | Wise men say, only fools rush in |But | can't help falling in love with you |C Em |Am |F C |G |F G |Am F |C G |C | Shall | stay, would it be a sin? | If | can't help falling in love with you

CHORUS

|Em B7 |Em B7 |Em B7 |Em B7 |Like a river flows surely to the sea Darling so it goes |Em A7 |Dm G |Some things are meant to be

VERSE 2

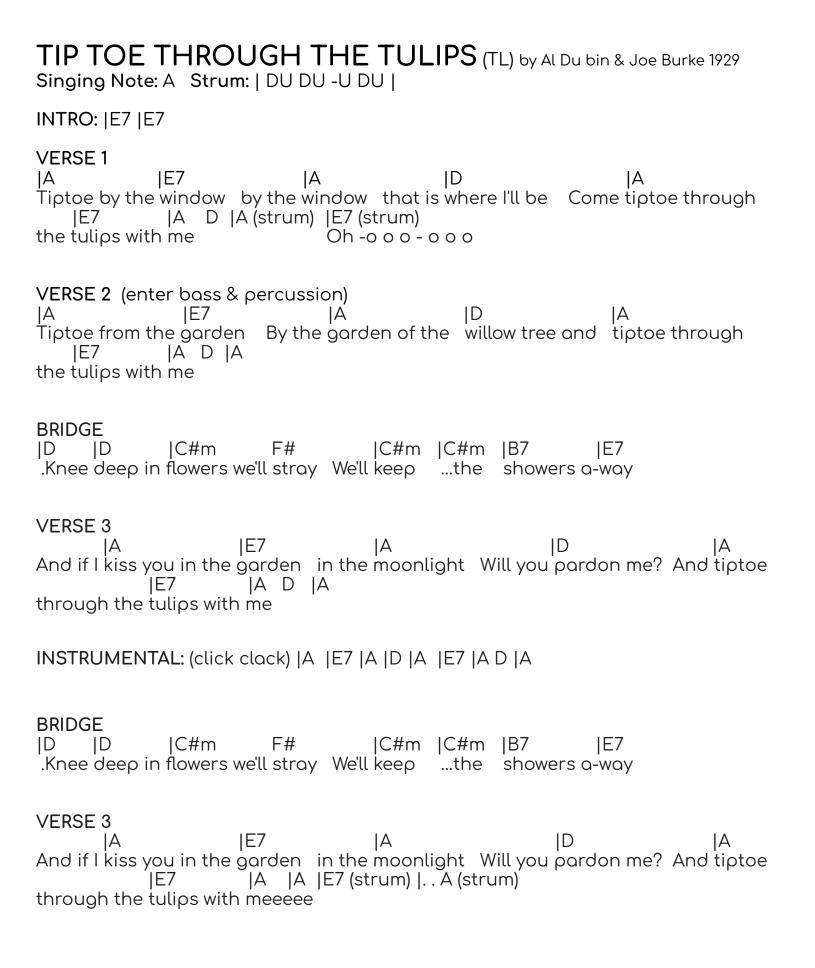
|C Em |Am |F C |G |F G |Am F |C G |C Take my hand, take my whole life too For I can't help falling in love with you

CHORUS

|Em B7 |Em B7 |Em B7 Like a river flows surely to the sea Darling so it goes |Em A7 |Dm G Some things are meant to be

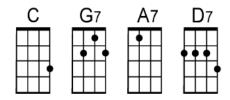
VERSE 2

|C Em |Am |F C |G |F G |Am F |C G |C |Take my hand, take my whole life too For I can't help falling in love with you |F G |Am F |C (tremolo) |G (tremolo) |C (tremolo) |For I can't help falling in love | with | you.



The Hukilau Song (Key of C)

by Jack Owens (1948)



A huki, huki, huki huki-lau-----

Intro vamp: D7 . G7 . | C . . . | D7 . G7 . | C . . . |C . . . | . . . | . . . | G7 . . Oh, we're goin', to a huki-lau. A huki, huki, huki, huki, huki-lau. Every-body loves a huki-lau, where the lau lau is the kau kau at the big lu-au. |A7 . . . |. . . |D7 . . . |. . . We throw our nets out into the sea, and all the ama ama come a-swimmin' to me . C . . . |A7 . . . |G7 . . . |C . . Oh, we're goin' to a huki-lau. A huki, huki, huki, huki-lau -----. |C . . . | | | | | What a beauti-ful day for fishin', the old Ha-waii-an wa--a--ay. | . . . | . . . | . . . | D7 . . . | G7 . . The huki-lau nets are swishin', down in old La-i--e Ba-a-ay. . |C . . . | . . . | . . . | G7 . . Oh, we're goin', to a huki-lau. A huki, huki, huki, huki, huki-lau. . | . . . | . . . | . . . | C . . There's ro-mance 'neath Ha-waiian skies, where the lovely hula hula maidens roll their eyes . |A7 . . . | . . . |D7 . . . | . . . With a silver-y moon shinin' a--bove, the kanes and wahinis sing a song a-bout love . |C . . . |A7 . . . |G7 . . . |C . . . | Para-dise now at the huki-lau. A huki, huki, huki huki-lau Instrumental: C . . . | | | G7 . . . | | | | C . . . |A7 . . . |. . . . |D7 . . . |. We throw our nets out into the sea, and all the ama ama come a-swimmin' to me . C . . . |A7 . . . |G7 . . . | Oh, we're goin' to a huki-lau. A huki, huk

PUT A LITTLE LOVE IN YOUR HEART (TL)

by Jackie DeShannon, Randy Myers, Jimmy Holiday (1969) Singing note: F# Strum: DU DU DU DU INTRO |D | D| VERSE 1 ID ID IG Think of your fellow man, lend him a helping hand. Put a little love in your heart. You see it's getting late, oh please don't hesitate. Put a little love in your heart. **CHORUS** /A ID And the world (and the world) will be a better place and the world (and the world) will be a better place for you (for you) and me, (and me) you just wait (just wait) and see. VERSE 2 ID ID ΙG Another day goes by and still the children cry. Put a little love in your heart. If you want the world to know, we won't let hatred grow. Put a little love in your heart. **CHORUS** IA ID And the world (and the world) will be a better place and the world (and the world) will be a better place for you (for you) and me, (and me) you just wait (just wait) and see. VERSE 3 ID IG Take a good look around and if you're looking down, put a little love in your heart. I hope when you decide, kindness will be your guide. Put a little love in your heart. **CHORUS** ID IA And the world (and the world) will be a better place and the world (and the world) will be a better place for you (for you) and me, (and me) you just wait (just wait) and see. **OUTRO**

Put a little love in your heart. 8x (final rit + tremolo)

LA VIE EN ROSE 4 .0 (TL) by Edith Piaf, Louiguy & Marguerite Monnot 1945 Gmaj7 Am7 D^7 INTRO: |G |Gmaj7 |C |D7 VERSE 1 (women only) |Em IG ∣Gmaj7 |Am Hold me close and hold me fast The magic spell you cast, this is la vie en ro-se |Am When you kiss me heaven sighs And though I close my eyes, I see la vie en ro-se VERSE 2 (men only) IG ∣Gmaj7 **IEm** C When you press me to your heart I'm in a world a-part, a world where roses bloom |Am IG **IAm** ID D7 D7 (hold) And when you speak, angels sing from above Everyday words seem to turn into love songs CHORUS (all) IG IC ∣Gmai7 **D7** |G |Gmaj7 |C |D7 Give your heart and soul to me And life will always be la vie en rose VERSE 1 (women only) IG |Em ∣Gmaj7 Am D Quand il me prend dans ses bras Qu'il me parle tout bas Je vois la vie en ro-se IAm7 IG **D7** ID7 **IAm** Il me dit des mots d'amour Des mots de tous les jours Et ça m'fait quelque chose VERSE 2 (men only) IC IG ∣Gmaj7 |Em Elle est entré dans mon cœur Une part de bonheur Dont je connais la cause |Am7 |G D D7 |Am C'est elle pour moi, moi pour elle dans la vie elle me l'a dit, l'a juré pour la vie CHORUS (all) **IG** |Gmaj7 IC **D7 IG** |Gmaj7 Et dès que je l'aperçois Alors je sens dans moi Mon cœur qui bat.. La-la La-la La la.. La-la

IC

La-la La

D7

mon

D7

cœur qui

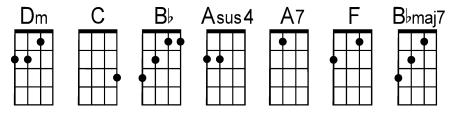
|G (tremolo)

ALL I HAVE TO DO IS DREAM (TL)

STRUM: D DU D DU INTRO: C (Strum 1x) JC Am JF Drea-ea-ea-eam, dream, dream, drea-eam x2 VERSE 1 JC Am JF G JC Am JF G When I want you, in my arms When I want you, and all your charms IC Am IF G IC Am IF When-ever I want you, all I have to do is Drea-ea-ea-ea-eam, dream, dream $|C \quad Am \quad F \quad G \quad |C \quad Am \quad F \quad G$ When I feel blue, in the night And I need you, to hold me tight |C Am |F G |C F |C C7 When-ever I want you, all I have to do is Drea-ea-ea-ea-ea-**BRIDGE** /Em *IF* |Dm *IC C7* I can make you mine, taste your lips of wine Anytime, night or day IF |Em |D7 |G G7 Only trouble is, gee whiz I'm dreamin' my life a-way VERSE 2 |C Am |F G |C Am |F G I need you so, that I could die I love you so, and that is why |C Am |F G |C F |C C7 When-ever I want you, all I have to do is Drea-ea-ea-ea-ea-BRIDGE VERSE 2 |C Am |F G |C Am |F I need you so, that I could die I love you so, and that is why |C Am |F When-ever I want you, all I have to do is Am |F Drea-ea-ea-eam, dream, dream, drea-eam x2 End with C

California Dreamin'

(by John Phillips, Mamas and the Papas, 1965)



Intro (arpeggio):

Dm . . . | | A7 . . . | A7\ -

. . . |Dm . C . |Bb . C . $|A_{sus4}$. . . |A7 . All the leaves are bro——own) and the sky is grey—

(all the leaves are bro——own) (and the sky is grey—

. . |Dm . C . |Bb . C . $|A_{sus4}$. . . |A7 . I'd be safe and wa—arm— If I was in L. A.— (if I was in L. A.—)

. . | Dm . C . | Bb . C . | Asus4 . . . | A7 Stopped in-to a church, I passed a-long— the way———

. . . |F| . A7 . |Dm| . Bb . $|A_{sus4}|$. . . |A7| . Well, I got down on my knees— And I pre-tend to pray— You know the (got down on my knee—ees) (I pre-tend to pray—)

Instrumental:

Bb . |F . A7 . |Dm . Bb . |Asus4 . . . |A7 . . . |
Doo do-do Doo— doo— doo— Doo— Do-oo— da-da Da

Dm . C . |Bb . C . |Asus4 . . . |A7 |A7 |A7 . . . |A7 |A7 |A7 |A7 |A7 |A7 |A7 |A7 |A7 |A7 |A7 |A7 |A7 |A7 |A7 |A7 |A7 |A7 |A7 |A7 |A7 |A7

Dm . C . |Bb . C . |Asus4 . . . |A7 . Da—da Da—da Da—da Da— Da— Da—



San Jose Ukulele Club (v4 - 8/7/16)

SLOOP JOHN B. 2.0 (TL)

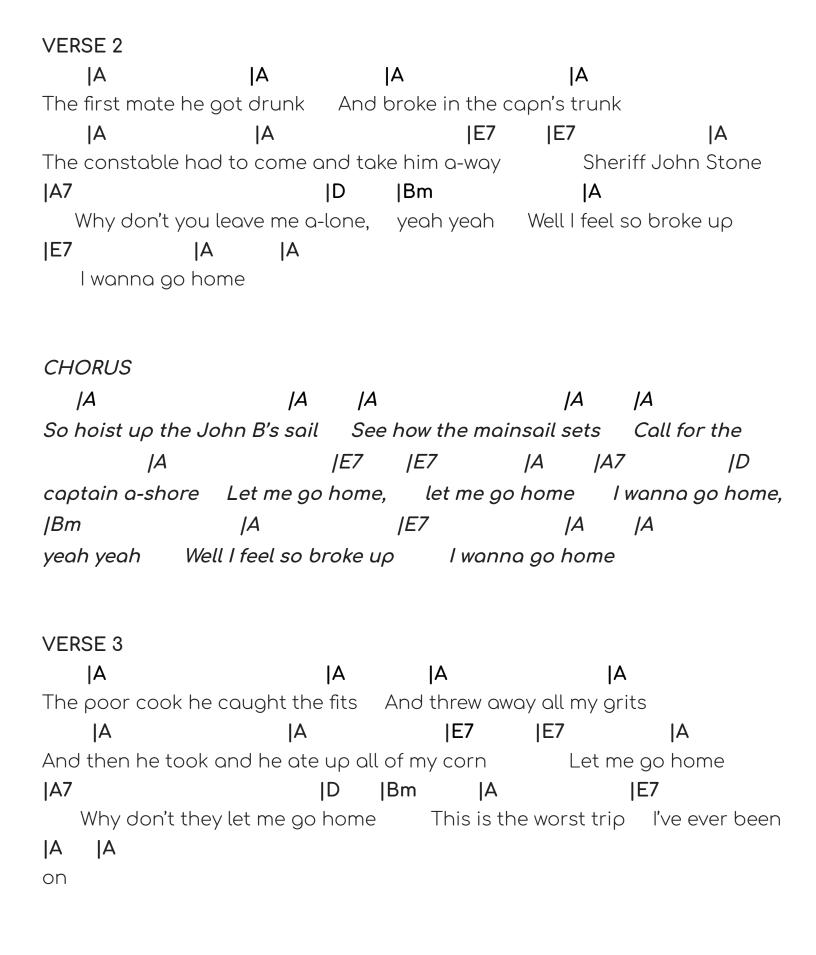
Singing Note: E C#

Strum: D DU U DU or pluck 4-3-2-1

VERSE 1

CHORUS

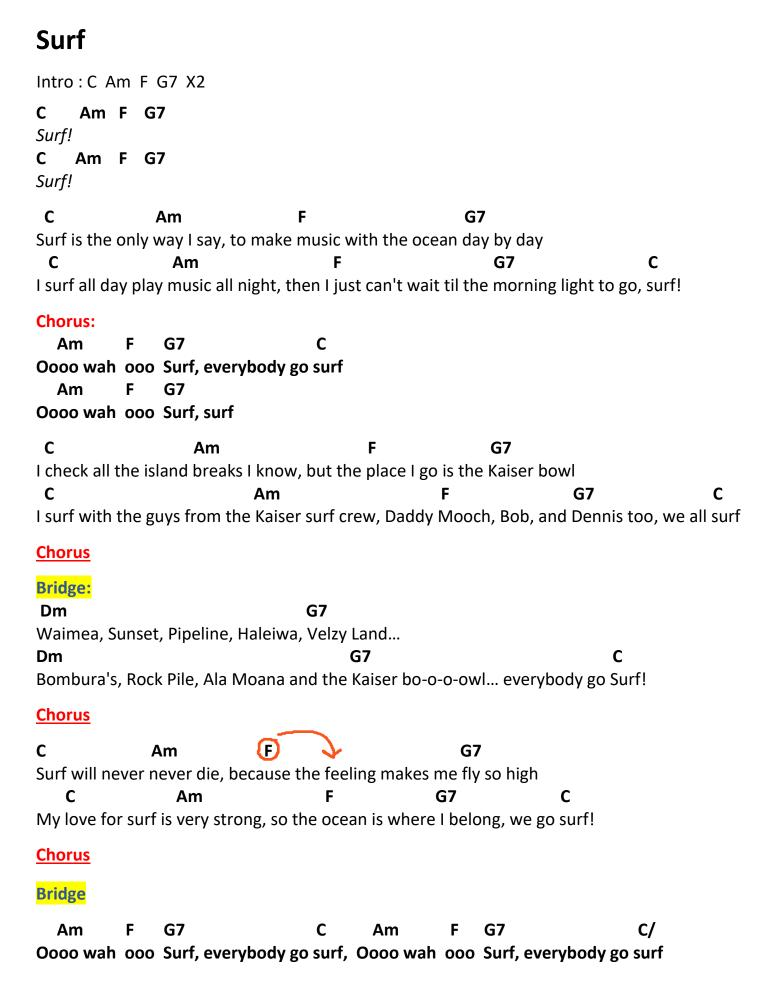
| A | A | A | A | A | A | So hoist up the John B's sail See how the mainsail sets Call for the | A | E7 | E7 | A | A | A | D | Captain a-shore Let me go home, let me go home I wanna go home, | Bm | A | E7 | A | A | A | Yeah yeah Well I feel so broke up I wanna go home



CHORUS

Ending: Repeat "Well I feel so broke up, I wanna go home" - Clean A

THE LION SLEEPS TONIGHT CHORUS Strum: ↓ 1 2 4 [Verse 2] G Near the village, the peaceful village The lion sleeps tonight Near the village, the quiet village **CHORUS** The lion sleeps tonight – ho, ho! Weeeeee, heeheehee, dee weeoh **CHORUS** aweem away VERSE 3 **x2** Hush, my darling, don't fear, my darling A-weema-weh, a-weema-weh, **A7** The lion sleeps tonight a-weema-weh, a-weema-weh A-weema-weh, a-weema-weh, Hush, my darling, don't fear, my darling a-weema-weh, a-weema-weh A7 x2 The lion sleeps tonight – ho, ho! [Verse 1] CHORUS x2 In the jungle, the mighty jungle End on D The lion sleeps tonight In the jungle, the quiet jungle The lion sleeps tonight – ho, ho!



CAN'T HELP FALLING IN LOVE (TL)

Strum DU DU DU DU Pluck 3-2-4 1-4-2 3-2-4 1-4-2 Singing Note: C

INTRO: |C G |C G

VERSE 1

|C Em |Am |F C |G |F G |Am F |C G |C | Wise men say, only fools rush in |But | can't help falling in love with you |C Em |Am |F C |G |F G |Am F |C G |C | Shall | stay, would it be a sin? | If | can't help falling in love with you

CHORUS

|Em B7 |Em B7 |Em B7 |Em B7 |Like a river flows surely to the sea Darling so it goes |Em A7 |Dm G |Some things are meant to be

VERSE 2

|C Em |Am |F C |G |F G |Am F |C G |C Take my hand, take my whole life too For I can't help falling in love with you

CHORUS

|Em B7 |Em B7 |Em B7 Like a river flows surely to the sea Darling so it goes |Em A7 |Dm G Some things are meant to be

VERSE 2

|C Em |Am |F C |G |F G |Am F |C G |C |Take my hand, take my whole life too For I can't help falling in love with you |F G |Am F |C (tremolo) |G (tremolo) |C (tremolo) |For I can't help falling in love | with | you.

TONIGHT YOU BELONG TO ME (TL)



Intro: | C | G7 | C | C Strum: D D D D

VERSE 1

|C |C7 |F |Fm | know (I know) you belong To somebody new |C |G7 |C | C | But to-night You be-long to me

|C |C7 |F |Fm Al-though (although) we're a-part You're a part of my heart |C |G7 |C |C But to-night You be-long to me

BRIDGE

|Fm x3 |Fm x3 |Fm x3 |Fm x3 |Way down by the stream How sweet it would seem |C |A7 |D7 |G7 (1 strum)
Once more just to dream In the moonlight

VERSE 2

|C |C7 |F |Fm |Fm |My honey I know With the dawn That you will be gone |C |G7 |C |C |But to-night You be-long to me

BRIDGE

|Fm x3 |Fm x3 |Fm x3 |Fm x3 |Fm x3 |
Way down by the stream How sweet it would seem

|C |A7 |D7 |G7 (1 strum)
Once more just to dream In the moonlight

VERSE 2

C |C |F |Fm

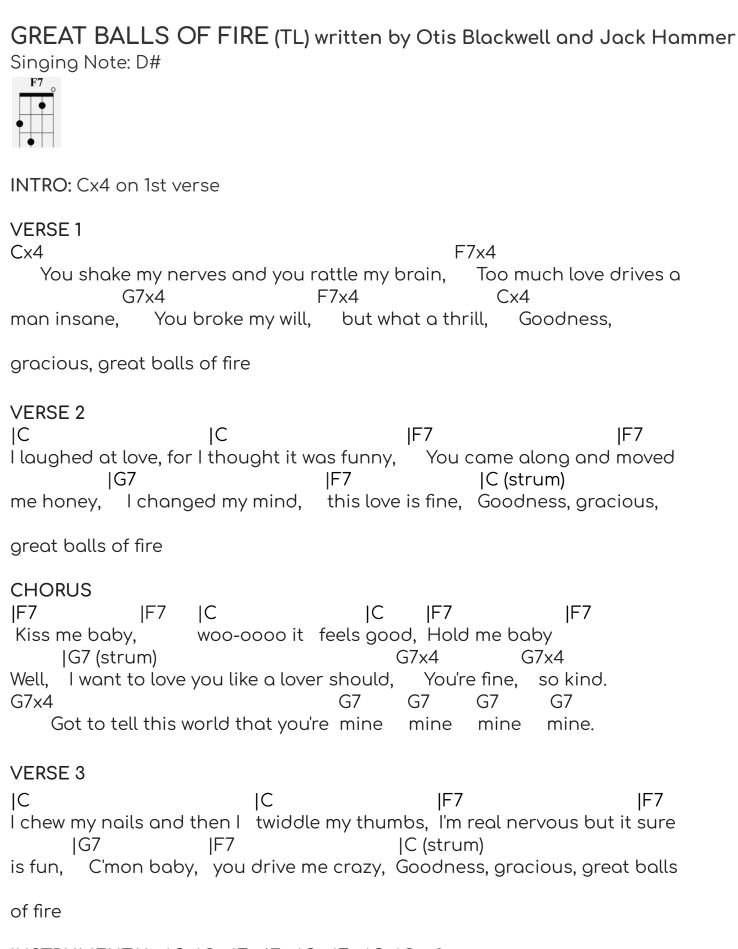
My honey I know With the dawn That you will be gone
C |G7 |C |C

But to-night You be-long to me

|C |G7 |C (1 strum)

But to-night You be-long to me
|C (1 strum)

Just a little old me



INSTRUMENTAL |C |C |F |F |G |F |C |C x2

CHORUS

VERSE 3 - end Cx4

SURFIN USA (TL)

Tell the teacher we're surfin'

Singing Note: C Strum: DU DU DU DU INTRO |D |D (strum) **VERSE 1** (0000's) |A7 |A7 (strum) |D |D (strum) If everybody had an ocean Across the U.S.A. |A7 |A7 (strum) |D |D (strum) Like Californ-I-A Then everybody'd be surfin' |G |G (strum) ID ID (strum) Huarachi sandals too You'd seem 'em wearing their baggies |A7 |G (strum) ID A bushy bushy blonde hairdo Surfin' U.S.A. VERSE 2 (Inside, outside USA) IA7 ID IA7 ID You'd catch 'em surfin' at Del Mar Ventura County line IA7 IA7 ID ID IG Santa Cruz and Trestles Australia's Narra-been All over Man-hattan |G ID [G (strum) IA7 ID And down Doheny Way Everybody's gone surfin' ID (strum) ID Surfin' U.S.A. VERSE 3 (oooo's) |A7 |A7 (strum) ID ID (strum) We'll all be planning out a route We're gonna take real soon |A7 |A7 (strum) ID ID (strum) We're waxing down our surfboards We can't wait for June IG IG (strum) |D |D (strum) We'll all be gone for the summer We're on safari to stay |A7 |G (strum)

ID

Surfin' U.S.A.

VERSE 4 (Inside, o D Haggerties and A7 Redondo Beach D Everybody's gon	A7 Swam D L.A. A7	A7 ies Pac D All over G (stru n	ific Pali- G La Jolla n)	sades G at	: Waim D	ΙD		 A7 Sunset
INSTRUMENTAL A7 A7 D D x2 G G D								
OUTRO D Everybody's gone	•	G (strum)	*	•	D	×3	(End Tre	emolo)

JOHNNY B. GOODE (TL) written by Chuck Berry Singing Note: E INTRO: Riff starts first | D | D | A | A | E7 | D | A | A VERSE 1 IΑ Deep down in Louisiana close to New Orleans, Way back up in the woods IA among the evergreens, There stood a log cabin made of earth and wood Where lived a country boy named Johnny B. Goode, Who never ever learned to read or write so well, But he could play a guitar just like IΑ a-ringin' a bell **CHORUS** ĮΑ ĮΑ IΑ IΑ ID Go Johnny go Go Go go Go Johnny go Go IΑ IE7 IE7 Go Johnny go Go Johnny go Go Johnny B. Goode Go VERSE 2 IA IA IA He used to carry his guitar in a gunny sack, Go sit beneath the tree by the railroad track, Oh, the engineers would see him sitting in the shade A |E7 Strumming with the rhythm that the drivers made, People passing by, they would stop and say, "Oh my but that little country boy could play" VERSE 3 IA IA

CHORUS

INSTRUMENTAL: Intro (Riff First) | D | D | A | A | E7 | D | A | A | x2

His mother told him "Someday you will be a man, And you will be the leader of a IA ID

big old band, Many people coming from miles around, To hear you play your

music when the sun go down, Maybe someday your name will be in lights

Saying "Johnny B. Goode to-night"

CHORUS end clean A

26 Miles (Santa Catalina) Four Preps

Hear this song at: http://www.youtube.com/watch?v=cdMEx609X 8 (play along with capo at 1st fret) From: Richard G's Ukulele Songbook www.scorpex.net/Uke Intro: [C] [Am] [F] [G7] [C] Twenty-six [Am] miles a[F]cross the [G7] sea

[C] Santa Cata[Am]lina is a [F] waitin' for [G7] me [C] Santa Cata[Am]lina the [F] island [G7] of ro[C]mance

Ro[Am]mance ro[F]mance ro[G7]mance

[C] Water all a[Am]round it [F] every[G7]where

[C] Tropical [Am] trees and the [F] salty [G7] air But for [C] me the [Am] thing that's a [F] waitin' [G7] there Ro[C]mance [F] [C] [C7]

It [Dm] seems so [G7] distant [C] twenty six [Am] miles away [Dm] Restin' in the [G7] water se[C]rene [C7] I'd [Dm] work for [G7] anyone [C] even the [Am] Navy Who would [D7] float me to my island [G] dream [G7]

[C] Twenty six [Am] miles so [F] near yet [G7] far I'd [C] swim with just some [Am] water wings [F] and my gui[G7]tar I could [C] leave the [Am] wings But I'll [F] need the gui[G7]tar for ro[C]mance

Ro[Am]mance ro[F]mance ro[G7]mance

[C] Twenty-six [Am] miles a[F]cross the [G7] sea

[C] Santa Cata[Am]lina is a [F] waitin' for [G7] me

[C] Santa Cata[Am]lina the [F] island [G7] of ro[C]mance [F] [C] [C7]

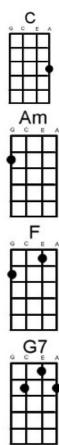
A [Dm] tropical [G7] heaven [C] out in the [Am] ocean [Dm] Covered with [G7] trees and [C] girls [C7] If [Dm] I have to [G7] swim I'll [C] do it for [Am] ever 'Til I'm [D7] gazin' on those island [G] pearls [G7]

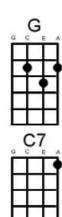
[C] Forty kilo[Am]metres in a [F] leaky old [G7] boat [C] Any old [Am] thing that'll [F] stay a[G7]float

When [C] we arr[Am]ive we'll [F] all pro[G7]mote ro[C]mance

Ro[Am]mance ro[F]mance ro[G7]mance

Repeat first verse





Singing Note: E
Strum Pattern: DU DU DU
INTRO: C Am Dm G VERSE 1
C F G C C F D7
Making love, uku-lele style, you needn't be in Waikiki, Making love, uku-lele style, G C
to a lovely ukulele sere-nade
VERSE 2
IC IF IG IC IC
When you love uku-lele style, with every note your heart will float Far a-way, to a F D7 G C tropic isle, while a ukulele tune is softly played
BRIDGE
F Fm C F Fm C
Strolling a-long be-neath the starlight Dreaming a lover's dream for two.
D7
Soon you will see her eyes are starbright, as the ukulele magic comes through.
VERSE 3
IC IF IG IC IC
Now if you want to satisfy the one you love all else above, Take a tip and be
IF D7 G C
sure to try, the ukulele style of making love
INSTRUMENTAL F Fm C F Fm C D7 D7 D7 G
VERSE 3
C F G C C
Now if you want to satisfy the one you love all else above, Take a tip and be
sure you try, the ukulele style of making love Try the ukulele style of making love
G G G C (3 strums and let ring)
Try the ukulele style of making love

MAKIN LOVE UKULELE STYLE (TL) written by Paul Weirick & Charlie Hayes

SURFIN' SAFARI (TL) written by Brian Love & Mike Wilson

Singing Note: G Strum: x DU x D

INTRO:			
G (strum)	F (strum)	D7 (strum)	D7 (strum)
Let's go surfin now	Everybody's learning how	Come on and sc	a-fari with
Gx4 G			
me (come on an	d safari with)		
VERSE 1			
IC	ĮF •	[G	IC .
Early in the morning	ng well be startin out Som IF	e honeys will be c G	coming a-long
•	ur woody With our boards	•	din out singing our
IC	,		0 0
song			
CHORUS (echo "su	rfin, surfin' safari)		
IC	IC	IC	
Come on (surfin) bo	aby wait (surfin safari) and	see Yes I'm gon	na (surfin) take you
IC	[F		JF
surfin (surfin safari) with me Come on a-long	now (surfin) bab	y wait (surfin safari
IC.	IC		
	onna (surfin) take you surf		
G (strum)	F (strum)	D7 (strum)	•
	Everybody's learning how	Come on and sc	a-fari with
Gx4 G			
me (come on an	d safari with)		
VERSE 2			
C	IF	ΙG	
,	Malibu, They're shooting	•	on they're walking
	ĮF.	·	, G
	ng on safari to the islands	sthis year So if yo	ou're coming get
C			
ready to go			

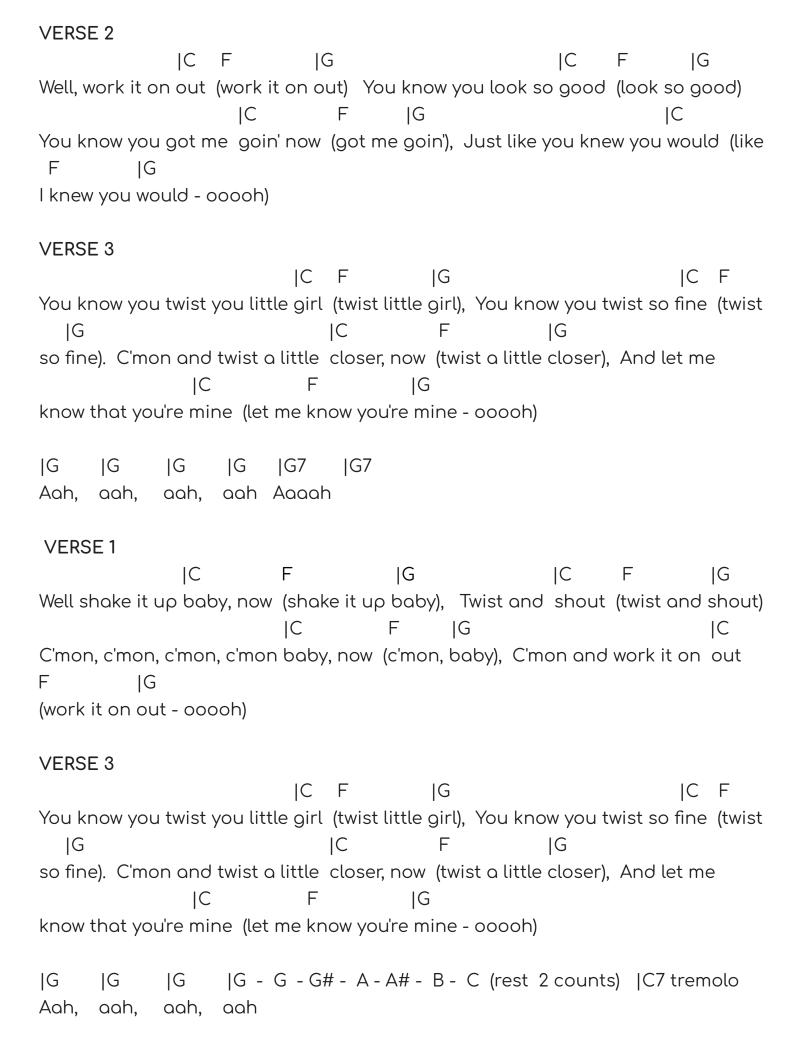
CHORUS
IC IC
Come on (surfin) baby wait (surfin safari) and see Yes I'm gonna (surfin) take you IC
surfin (surfin safari) with me Come on a-long now (surfin) baby wait (surfin safar
and see Yes I'm gonna (surfin) take you surfin (surfin safari) with me G (strum) F (strum) D7 (strum) D7 (strum) Let's go surfin now Everybody's learning how Come on and sa-fari with Gx4 G me (come on and safari with)
INSTRUMENTAL C F G C C F G C
VERSE 3 C F G C
They're anglin in Laguna in Cerro Azul They're kicking out in Doheny too C F G
I tell you surfing's mighty wild It's getting bigger every day From CORO-NADO to
the shores of Peru
CHORUS
C C C C C C C C C C C C C
surfin (surfin safari) with me Come on a-long now (surfin) baby wait (surfin safari
and see Yes I'm gonna (surfin) take you surfin (surfin safari) with me G (strum) F (strum) D7 (strum) Let's go surfin now Everybody's learning how Come on and sa-fari with Gx4 G me (come on and safari with)
OUTRO
C C
And me (surfin safari) With me (surfin safari) Yeah me (surfin safari)
With me

LA BAMBA/TWIST & SHOUT MEDLEY (TL) LA BAMBA written by Ritchie Valens TWIST AND SHOUT written by Phil Medley & Burt Burns Singing Note: F INTRO: |C F |G |C F |G (strum) "La Bamba" VERSE 1 IC F IC F IG IC F IG Para bailar la Bamba Para bailar la Bamba se nece - sita una poca de gracia F |G IC F IG |G IC IC Una poca de gracia pa' mi pa' ti y arriba y ar-riba Ah y arriba y ar-riba F |G (strum) IC por ti se-re, por ti se - ré, por ti se - ré VERSE 2 IC F IG IC F IG Yo no soy mari - nero yo no soy mari - nero soy capi - tan soy capi - tan soy F IG Capi - tan **CHORUS** IC F IG IC F IG IC F IG |C |G (strum) Bam - ba, Bamba Bam - ba, Bamba Bam - ba VERSE 1, VERSE 2, CHORUS Add only to EXTEND the song. "Twist and Shout" VERSE 1

IC IC IG F IG Well shake it up baby, now (shake it up baby), Twist and shout (twist and shout) IC F IG IC C'mon, c'mon, c'mon baby, now (c'mon, baby), C'mon and work it on out

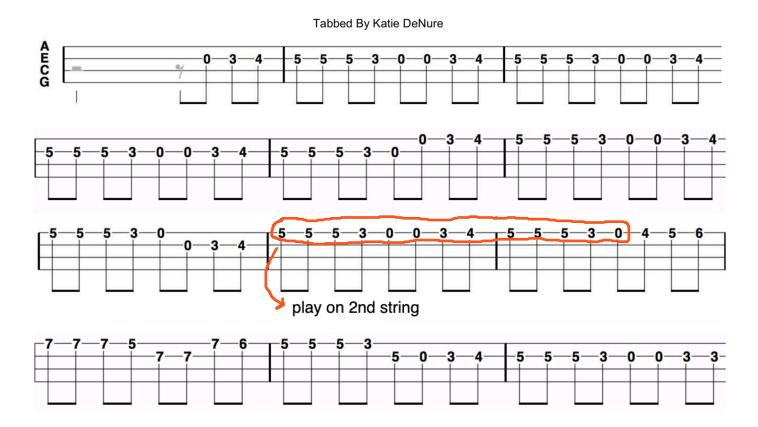
IG (work it on out - ooooh)

F



WIPEOUT (TL)

INTRO(Chuck) DU DU DU DU | DU DU -U DU | x2



VERSE | A | A | A | A | | D | D | A | A | | E7 | D | A | E7 (8 single strums) |

BREAKDOWN

A (strum) DU DU DU	DU DU -U DU
A (strum) DU DU DU	DU DU -U DU
D (strum) DU DU DU	DU DU -U DU
A (strum) DU DU DU	DU DU -U DU
E7(strum) DU DU DU	D (strum) DU DU DU
A (strum) DU DU DU	E7 (8 single strums)

VERSE BREAKDOWN Ending A (strum) A7 tremolo